

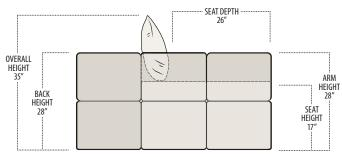
california

Customize this style to suit your needs or personality. We have thousands of fabrics and leathers on hand to make your furniture piece unique to you. Custom sizing is also available on most of our furniture.

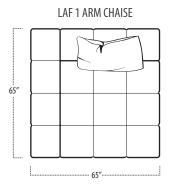


Scan the QR Code to access our product page online for additional options and features. This link will also allow you to view this spec sheet as a digital PDF file.

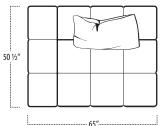
Side View Specification | Not to Scale [CUSTOM SIZING AVAILABLE]



■ Top View Specifications | Scale: ¼" = 1FT. (Seat depth may vary depending on back pillow placement. All dimensions are approximate and subject to change.)



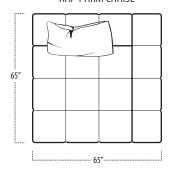




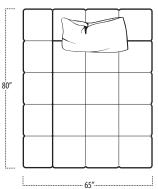


65'

RAF 1 ARM CHAISE

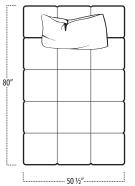


XL LAF 1 ARM CHAISE

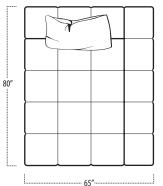


XL ARMLESS CHAISE

50 1/2"



XL RAF 1 ARM CHAISE



california

65″

■ Top View Specifications | Scale: 1/4" = 1FT. (Seat depth may vary depending on back pillow placement. All dimensions are approximate and subject to change.)

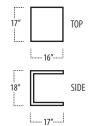
CORNER CHAISE

Ż . 50½″ 65″ L..... ······ 50 ½"······ · 65″······ OTTOMAN SQUARE CORNER 35 50 ½″ 50 ½"---------- 50 ½″-----

EXTRA BACK PILLOW

19 ½″ 33 ½″·····

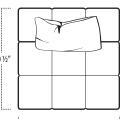




ARM TRAY



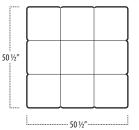
ARMLESS CHAIR



----- 50 ½″------



ARMLESS CHAISE



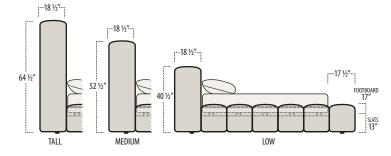
california+bed

Customize this style to suit your needs or personality. We have thousands of fabrics and leathers on hand to make your furniture piece unique to you. Custom sizing is also available on most of our furniture.

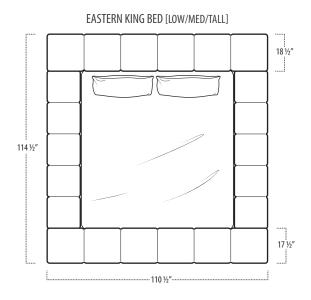


Scan the QR Code to access our product page online for additional options and features. This link will also allow you to view this spec sheet as a digital PDF file.

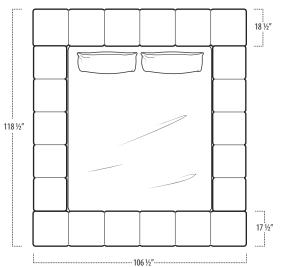
Side View Specification | Not to Scale [CUSTOM SIZING AVAILABLE]



 Top View Specifications | Scale: 1/4" = 1FT. (All dimensions are approximate and subject to change.)

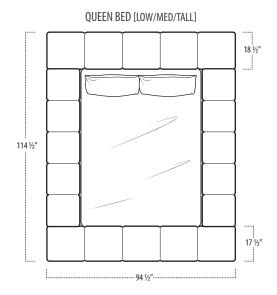


CALIFORNIA KING BED [LOW/MED/TALL]

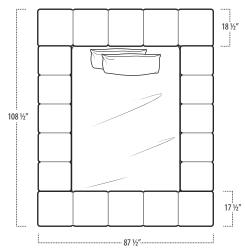


california+bed

Top View Specifications | Scale: 1/4" = 1FT. (All dimensions are approximate and subject to change.)



FULL BED [LOW/MED/TALL]



TWIN BED [LOW/MED/TALL]

